

GC15S-9 / GC18S-9 / GC20SC-9 GC20S-9 / GC25S-9 / GC30S-9 / GC33S-9 GC35S-9 / GC35S-9 BCS / GC45S-9 / GC45S-9 BCS / GC55C-9 / GC55C-9 BCS

9 SERIES FORKLIFTS

Internal Combustion Cushion Tire Forklifts 3,000 lb. to 12,000 lb. Capacity



Packed with Features

Focused on Value





"We run our Doosans hard and thev don't let us down"

PROVEN RELIABLE


- Industry proven industrial engines
- Heavy duty powertrain
- o Double gear reduction drive axle
- o Heavy duty taper roller bearing steer axle



"Of all the forklifts we have tried, Doosan products are by far the easiest to own"

LOW COST OF OWNERSHIP

- Fewer recommended service intervals
- 5-Year, 10,000 hr. brake warranty
- Doosan's Assurance Warranty
- Industry leading financing



"Finally, a truck that does it all.
Safety, comfort and performance.
We love Doosan!"

INCREASED PRODUCTIVITY

- Excellent forward visibility
- Built with operator comfort in mind
- Agile in confined spaces
- Heavy duty cooling system



The new 9 Series from Doosan continues our tradition of delivering heavy duty performance with low cost of ownership.



Improved Operator Comfort

- Operator leg room is increased by 20%
- Inching & brake pedal effort reduced by 70%
- Thick rubber floor mat reduces heat & noise
- Smaller steering wheel means less fatigue
- Smaller steering wheel means less latigue
- Fully adjustable suspension seat, standard on all models



Advanced Safety Features

- Operator Safety System (OSS)
- Improved visibility through the mast
- Electronic parking brake
- Safety lights, strobes, alarm & mirrors
- Rear grab bar with horn button
- Orange seat belt



Ergonomic Layout

- Conveniently positioned hydraulic levers
- Lower dash profile for improved forward view
- Lower step-up into operator's compartment
- Three-point entry system
- Pedals and seat designed for operator comfort



Product Features Overview

Modern Design, Intelligent Engineering

Operator Compartment

Designed for comfort, the operator compartment allows users to find their optimum driving position.

Ergonomically Placed Hydraulic Controls

Strategically placed in the right position to reduce shoulder fatigue for operators of any size.

Operator Sensing System (OSS)

The OSS shuts down travel and lift functions when the operator leaves the seat.

Counterweight & Cooling

The sleek new counterweight design allows better airflow to maximize cooling capacity.

Engine Cover

The redesigned engine cover opens at a wide angle to provide excellent accessibility to the main compartment.

Hydrostatic Steer Axle

Doosan's heavy duty steer axle provides smooth steering control and durability.

Integrated Junction Box

Fuses and relays are neatly organized to simplify maintenance and troubleshooting.



Power, performance, driving comfort, durability, and outstanding fuel efficiency are just a few reasons to choose 'The 9 Series'.



High Visibility Mast

The new mast design is reinforced and allows improved forward visibility.

Ergonomic Steering Column

The telescopic steering column allows the operator to properly adjust for comfort. The steering wheel is sized for reduced operator fatigue.

New Instrument Panel

The full sized LED instrument panel is conveniently located to remain in full view of the operator at all times.

Rigid, Heavy Duty Drive Axle

Durable cast iron housing with reinforced mast mounts assure stability and long life.

OCDB (Oil-cooled Disc Brakes)

The OCDB significantly reduce maintenance and repair costs while increasing stopping power.

Maintenance-friendly Design

The side cover and floor plates provide easy access to the powertrain making maintenance a breeze.

Fewer Recommended Service Intervals

Superior components and intelligent engineering allow these trucks to operate longer between recommended service intervals. This means increased run time and lower cost of ownership.

Advanced Safety Features

Safety Assured



Doosan understands the importance you place on safety. That's why the 9 Series offers a large array of standard safety features.

Operator Sensing System - (OSS)

Should the operator not be seated, OSS automatically prohibits operations such as:

- Truck movement
- Lift, lower, tilt functions
- Seat belt warning light reminds the operator to fasten belt
- Directional lever must be in the neutral position to start the truck

Electronic Parking Brake

Conveniently located next to the hydraulic control levers.

Improved Visibility

The 9 series LP forklifts have hydraulic hoses and mast chains strategically placed for wide forward visibility. This is crucial for safe operation and increased productivity.

'Operator Optimized' Display Location

Display remains in full view of the operator even while driving or using the hydraulic control levers.

Rear Grab Handle w/ Horn

Allows the operator to sound the horn and still remain in control when traveling in reverse. The grab bar is placed so that the operator's hand is always inside the safety guard.

Safety Strobe, Alarm & Rear View Mirrors

Safety strobe, back-up alarm and side mirrors come standard on all models.

ProductivityReliable Durability

5-Year, 10,000 Hr. Oil Cooled Disc Brake Warranty

- Discs are submerged in oil, keeping them cool and limiting wear
- 100% of friction material is used for superior stopping power
- OCDB are more easily serviced in the field than traditional brakes
- System is sealed for maximum protection against contamination



Optimized Cooling System

- Larger radiator offers increased cooling capacity
- Structural design of the radiator fan maximizes airflow
- Larger hydraulic reservoir helps dissipate engine heat
- Greater cooling capacity equals increased versitility

Heavy Duty Hydrostatic Steer Axle


- No mechanical connections between steering wheel and steer axle
- Low effort steering for operator comfort and reduced fatigue
- Quick steering response for increased maneuverability and safety
- Grease fittings on king pin and steer linkage for easy maintenance
- Shock absorbing steer axle bushings extend service life

Superior Components

- Larger king pins and tapered roller bearings for a stronger axle
- Angled rollers are stronger against side forces
- Tapered roller bearings have an inner race, eliminating wear on the king pin







Excellent Serviceability Easily Serviced Less Often



Daily safety and routine maintenance checks are easy thanks to logical placement of commonly checked items. Doosan maximizes run time.

Easy to access service areas

- The engine cover opens extra wide to offer great access
- Spring lock enabled for safety and convenience
- Performing general maintenance is easy
- Toolless floor plates provide easy access

Well-positioned components make service a breeze

- Air filter service display on dashboard for fast servicing
- Easily accessed maintenance-related components
- Centralized fuse & relay access

Quick access to key elements

- Battery
- Air filter
- Oil filters
- Dipsticks & level indicators

Well-placed LED display keeps operators informed

- Continuous monitoring of all vital systems
- Service error codes on dashboard display
- Easy to read large LED display





Application Versatility

Solutions to Fit Your Various Needs

Special application packages make these machines a perfect fit in almost any environment.

Heavy Duty Cooling Package

Short Shuttle & Long Run Applications Attachment use application Features Include:

- Increased Cooling Capacity Radiator
- High Speed Fan

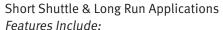


Beverage/Warehouse Package

Short Shuttle & Long Run Applications Features Include:

- Increased Cooling Capacity Radiator
- High Speed Fan
- Bottler's Tilt (forward: 10"/back: 6")
- Louvered Side Panel

Rail Road/Warehouse Package



- Increased Cooling Capacity Radiator
- High Speed Fan
- Louvered Side Panel
- Box Car Special
- Swing Out & Tilt Down LP Cradle





Fiber/Paper/Lumber Package

Dirty or Dusty Applications Features Include:

- Increased Cooling Capacity Radiator
- High Speed Fan
- Louvered Side Panel
- Radiator Screen
- Belly Protection & Engine Guard
- Pre-cleaner



Dedicated Support

Doosan Adds Value

Easy to Purchase

Over 165 Authorized Doosan Dealership locations with trained experts ready to support you.

Easy to Lease

Doosan Financial Services offers world class lease and finance options.

Easy to Own

Doosan's Assurance Warranty is one of the most comprehensive warranties in the business. Doosan's proven lower cost of ownership makes the new 9 Series trucks the natural choice when it is time for your next purchase.

Parts Availability

- Extensive domestic parts operation
- Industry-leading first-pass fill rates
- Dedicated experts to assist you
- Peace of mind





Doosan's Industry-Leading Parts Operation



Doosan's North American Headquarters

By the Numbers

Doosan Forklifts Lower Overall Cost of Ownership

Here are some of the key elements in which Doosan Forklifts offer significant savings over time.

Robust Steer Axle Components

Heavier components and superior engineering merge to create a steer axle assembly which should last on average 5 years. This could save you over \$2,500 in repair costs.

Oil Cooled Disc Brakes

With a 5-year or 10,000 hour warranty, our braking system is superior in every way. Much easier to service in the field than traditional shoe brakes, our OCDBs could save you more than \$2,250 in repair costs alone.

Fewer Scheduled Preventative Maintenance Jobs

Doosan saves you money by lengthening the periods between scheduled maintenance. With Doosan's PM schedule, you could see a \$1,200 savings within the first 5 years.



BCS-9

Doosan Forklifts Box Car Special

Space constraints? Consider Doosan's BCS models. With a shorter counterweight, these trucks easily navigate congested work spaces.

BCS units are heavily used in industry segments such as railroads, airports, paper mills, manufacturing, warehousing and freight transport.



DIVAC North American Dealer Network

Doosan Industrial Vehicle America Corp. (DIVAC) provides high quality support through its extensive dealer network. No matter where you are located, Doosan-trained professionals are always ready to help you.



* North American Headquarters

Worldwide Service Network

Doosan Industrial Vehicle provides quality support, sales and service on a world-wide scale. Factory trained experts share their experience and knowledge with various Doosan subsidiaries around the world. This means you always have options and assistance, no matter where you are.





Doosan Industrial Vehicle America Corp.

2475 Mill Center Parkway, Suite #400 Buford, GA 30518 P) 678-745-2200 F) 678-745-2250 Web) www.doosanlift.com





PSCGCS-9V1

GC15S-9 / GC18S-9 / GC20SC-9 GC20S-9 / GC25S-9 / GC30S-9 / GC33S-9 GC35S-9 / GC35S-9 BCS / GC45S-9 / GC45S-9 BCS / GC55C-9 / GC55C-9 BCS



9 SERIES FORKLIFTS

Internal Combustion Cushion Tire Forklifts 3,000 lb. to 12,000 lb. Capacity



TECHNICAL DATA

	1.1	Manufacturer			Doosan	Doosan	Doosan
Characteristics Weight	1.2	Model Designation			GC15S-9	GC18S-9	GC20SC-9
	1.3	Drive: Diesel, Gasoline, LP			LP	LP	LP
	1.4	Operator Type: Seated			Seated	Seated	Seated
	1.5	Load Capacity	Q	lb(kg)	3,000 (1,340)	3,500 (1,560)	4,000(1,785)
	1.6	Load Center	С	in(mm)	24 (610)	24 (610)	24(610)
	1.8	Load Distance: Center of Driveaxle to Fork	Х	in(mm)	15.5 (394)	15.5 (394)	15.7(399)
	1.9	Wheelbase	У	in(mm)	50.6 (1,285)	50.6 (1,285)	50.6(1,285)
	2.1	Service Weight	1	lb(kg)	6,038 (2,739)	6,460 (2,930)	6,903(3,131)
		Axle Loading,			7,529/1,462	8,393/1,504	9,292/1,545
	2.2	Loaded Front/Rear		lb(kg)	(3,415/663)	(3,807/682)	(4,215/701)
		Axle Loading,					
	2.3	UnLoaded Front/Rear		lb(kg)	2,266/3,770	2,266/4,191 (1,028/1,901)	2,266/4,634
		, and the second			(1,028/1,710)		(1,028/2,102)
Tires	3.1	Tires: Pneumatic (P), Cushion (C)			С	С	С
	3.2	Tire size, Front			18 x 6 x 12.12	18 x 6 x 12.12	18 x 6 x 12.12
	3.3	Tire size, Rear			14 x 5 x 10	14 x 5 x 10	14 x 5 x 10
es	3.5	Wheels, number Front/Rear			2/2	2/2	2/2
	3.6	Tread, Front	b11	in(mm)	31.0 (786)	31.0 (786)	31.0 (786)
	3.7	Tread, Rear	b12	in(mm)	32.0 (814)	32.0 (814)	32.0 (814)
	4.1	Tilt of Mast Forward/Backward	a/b	٥	6/8	6/8	6/8
	4.2	Height, Mast lowered	h1	in(mm)	78.0 (1,980)	78.0 (1,980)	78.0 (1,980)
	4.3	Free Lift	h2	in(mm)	5.1 (130)	5.1 (130)	5.3 (135)
	4.4	Max Fork Height	h3	in(mm)	118.0 (3,000)	118.0 (3,000)	118.0 (3,000)
	4.5	Height, Mast Extended	h4	in(mm)	159.3 (4,045)	159.3 (4,045)	159.4 (4,050)
	4.7	Height of Overhead Guard(Cabin)	h6	in(mm)	81.0 (2,060)	81.0 (2,060)	81.0 (2,060)
	4.8	Height of Seat	h7	in(mm)	41.5 (1,055)	41.5 (1,055)	41.5 (1,055)
	4.19	Overall Length	l1	in(mm)	124.1 (3,152)	124.9 (3,173)	127.1 (3,228)
l ₹	4.20	Length to Forkface	l2	in(mm)	82.8 (2,102)	83.6 (2,123)	85.7 (2,178)
en	4.21	Overall Width	b1/b2	in(mm)	37.0 (940)	37.0 (940)	37.0 (940)
Dimensions				in	1.4x4x41	1.4x4x41	1.4x4x41
ns	4.22	Fork Dimensions	s/e/l	(mm)	(35x100x1,050)	(35x100x1,050)	(35x100x1,050)
	4.23	Fork Carriage ISO 2328, Class/Type A,B		1	II/A	II/A	II/A
	4.24	Fork Carriage Width	b3	in(mm)	37.0 (940)	37.0 (940)	37.0 (940)
	4.31	Ground Clearance, Loaded (Below Mast)	m1	in(mm)	3.0 (75)	3.0 (75)	3.0 (75)
	4.32	Ground Clearance, Center of Wheelbase	m2	in(mm)	4.1 (105)	4.1 (105)	4.1 (105)
	4.34.1	Aisle Width for Pallets L=48" x W=40"	Ast	in(mm)	127.6 (3,242)	129.3 (3,284)	130.5 (3,314)
	4.35	Turning Radius	Wa	in(mm)	71.9 (1,826)	73.5 (1,867)	74.4 (1,891)
	4.36	Internal Turning Radius	b13	in(mm)	23.8 (605)	23.8 (605)	23.8 (605)
	1	Travel Speed,		mph	11.1/11.1	11.1/11.1	11.1/11.1
	5.1	Loaded/UnLoaded		(km/h)	(17.8/17.8)	(17.8/17.8)	(17.8/17.8)
	J.1	Lift Speed,		fpm	126/130	124/130	122/130
-	5.2	Loaded/UnLoaded		(m/s)	(0.64/0.66)	(0.63/0.66)	(0.62/0.66)
en	7.2	Lowering Speed,		fpm	100.4/98.4	100.4/98.4	100.4/98.4
₽ P	5.3	Loaded/UnLoaded		(m/s)	(0.51/0.5)	(0.51/0.5)	(0.51/0.5)
ma	ر.ر	Drawbar pull,				3,196	
ınc	1			lb(N)	3,196	3,196 (14,225)	3,196 (14,225)
ë	5 5	Loadod/Unloadod(@ 1mph)					
, C	5.5	Loaded/UnLoaded(@ 1mph)			(14,225)		
Dat		Max. Drawbar pull,		lb(N)	3,636	3,636	3,636
Performance Data	5.6	Max. Drawbar pull, Loaded/UnLoaded			3,636 (16,180)	3,636 (16,180)	3,636 (16,180)
Data	5.6 5.7	Max. Drawbar pull, Loaded/UnLoaded Gradeability, Loaded/UnLoaded(@ 1mph)		%	3,636 (16,180) 38.5/69.4	3,636 (16,180) 33.0/60.1	3,636 (16,180) 31.0/56.1
Data	5.6 5.7 5.8	Max. Drawbar pull, Loaded/UnLoaded Gradeability, Loaded/UnLoaded(@ 1mph) Max. Gradeability, Loaded/UnLoaded			3,636 (16,180) 38.5/69.4 46.8/90.1	3,636 (16,180) 33.0/60.1 39.8/76.0	3,636 (16,180) 31.0/56.1 36.5/70.3
Data	5.6 5.7 5.8 5.10	Max. Drawbar pull, Loaded/UnLoaded Gradeability, Loaded/UnLoaded(@ 1mph) Max. Gradeability, Loaded/UnLoaded Service Brake		%	3,636 (16,180) 38.5/69.4 46.8/90.1 Foot/Hydraulic	3,636 (16,180) 33.0/60.1 39.8/76.0 Foot/Hydraulic	3,636 (16,180) 31.0/56.1 36.5/70.3 Foot/Hydraulic
	5.6 5.7 5.8 5.10 7.1	Max. Drawbar pull, Loaded/UnLoaded Gradeability, Loaded/UnLoaded(@ 1mph) Max. Gradeability, Loaded/UnLoaded Service Brake Engine Manufacturer/Type		%	3,636 (16,180) 38.5/69.4 46.8/90.1 Foot/Hydraulic PSI/4G63	3,636 (16,180) 33.0/60.1 39.8/76.0 Foot/Hydraulic PSI/4G63	3,636 (16,180) 31.0/56.1 36.5/70.3 Foot/Hydraulic PSI/4G63
	5.6 5.7 5.8 5.10 7.1	Max. Drawbar pull, Loaded/UnLoaded Gradeability, Loaded/UnLoaded(@ 1mph) Max. Gradeability, Loaded/UnLoaded Service Brake Engine Manufacturer/Type Engine Power		% % hp(kW)	3,636 (16,180) 38.5/69.4 46.8/90.1 Foot/Hydraulic PSI/4G63 50.6 (37.7)	3,636 (16,180) 33.0/60.1 39.8/76.0 Foot/Hydraulic PSI/4G63 50.6 (37.7)	3,636 (16,180) 31.0/56.1 36.5/70.3 Foot/Hydraulic PSI/4G63 50.6 (37.7)
	5.6 5.7 5.8 5.10 7.1	Max. Drawbar pull, Loaded/UnLoaded Gradeability, Loaded/UnLoaded(@ 1mph) Max. Gradeability, Loaded/UnLoaded Service Brake Engine Manufacturer/Type		% % hp(kW) min-1	3,636 (16,180) 38.5/69.4 46.8/90.1 Foot/Hydraulic PSI/4G63 50.6 (37.7) 2,450	3,636 (16,180) 33.0/60.1 39.8/76.0 Foot/Hydraulic PSI/4G63 50.6 (37.7) 2,450	3,636 (16,180) 31.0/56.1 36.5/70.3 Foot/Hydraulic PSI/4G63 50.6 (37.7) 2,450
	5.6 5.7 5.8 5.10 7.1	Max. Drawbar pull, Loaded/UnLoaded Gradeability, Loaded/UnLoaded(@ 1mph) Max. Gradeability, Loaded/UnLoaded Service Brake Engine Manufacturer/Type Engine Power Rated Speed		% % hp(kW) min-1 ft•lbs	3,636 (16,180) 38.5/69.4 46.8/90.1 Foot/Hydraulic PSI/4G63 50.6 (37.7) 2,450 110@1,800	3,636 (16,180) 33.0/60.1 39.8/76.0 Foot/Hydraulic PSI/4G63 50.6 (37.7) 2,450 110@1,800	3,636 (16,180) 31.0/56.1 36.5/70.3 Foot/Hydraulic PSI/4G63 50.6 (37.7) 2,450 110@1,800
	5.6 5.7 5.8 5.10 7.1 7.2 7.3	Max. Drawbar pull, Loaded/UnLoaded Gradeability, Loaded/UnLoaded(@ 1mph) Max. Gradeability, Loaded/UnLoaded Service Brake Engine Manufacturer/Type Engine Power Rated Speed Torque at 1/min		% % hp(kW) min-1 ft•lbs (N•m)	3,636 (16,180) 38.5/69.4 46.8/90.1 Foot/Hydraulic PSI/4G63 50.6 (37.7) 2,450 110@1,800 (148.7@1,800)	3,636 (16,180) 33.0/60.1 39.8/76.0 Foot/Hydraulic PSI/4G63 50.6 (37.7) 2,450 110@1,800 (148.7@1,800)	3,636 (16,180) 31.0/56.1 36.5/70.3 Foot/Hydraulic PSI/4G63 50.6 (37.7) 2,450 110@1,800 (148.7@1,800)
	5.6 5.7 5.8 5.10 7.1 7.2 7.3 7.3.1	Max. Drawbar pull, Loaded/UnLoaded Gradeability, Loaded/UnLoaded(@ 1mph) Max. Gradeability, Loaded/UnLoaded Service Brake Engine Manufacturer/Type Engine Power Rated Speed Torque at 1/min Number of Cylinders/Displacement		% % % hp(kW) min-1 ft•lbs (N•m) -/cc(-/cm3)	3,636 (16,180) 38.5/69.4 46.8/90.1 Foot/Hydraulic PSI/4G63 50.6 (37.7) 2,450 110@1,800 (148.7@1,800) 4/1,997	3,636 (16,180) 33.0/60.1 39.8/76.0 Foot/Hydraulic PSI/4G63 50.6 (37.7) 2,450 110@1,800 (148.7@1,800) 4/1,997	3,636 (16,180) 31.0/56.1 36.5/70.3 Foot/Hydraulic PSI/4G63 50.6 (37.7) 2,450 110@1,800 (148.7@1,800) 4/1,997
Combustion Engine	5.6 5.7 5.8 5.10 7.1 7.2 7.3 7.3.1 7.4 7.10	Max. Drawbar pull, Loaded/UnLoaded Gradeability, Loaded/UnLoaded(@ 1mph) Max. Gradeability, Loaded/UnLoaded Service Brake Engine Manufacturer/Type Engine Power Rated Speed Torque at 1/min Number of Cylinders/Displacement Battery Voltage/Normal Capacity		% hp(kW) min-1 ft•lbs (N•m) -/cc(-/cm3) V/Ah	3,636 (16,180) 38.5/69.4 46.8/90.1 Foot/Hydraulic PSI/4G63 50.6 (37.7) 2,450 110@1,800 (148.7@1,800) 4/1,997 12/45	3,636 (16,180) 33.0/60.1 39.8/76.0 Foot/Hydraulic PSI/4G63 50.6 (37.7) 2,450 110@1,800 (148.7@1,800) 4/1,997 12/45	3,636 (16,180) 31.0/56.1 36.5/70.3 Foot/Hydraulic PSI/4G63 50.6 (37.7) 2,450 110@1,800 (148.7@1,800) 4/1,997 12/45
	5.6 5.7 5.8 5.10 7.1 7.2 7.3 7.3.1	Max. Drawbar pull, Loaded/UnLoaded Gradeability, Loaded/UnLoaded(@ 1mph) Max. Gradeability, Loaded/UnLoaded Service Brake Engine Manufacturer/Type Engine Power Rated Speed Torque at 1/min Number of Cylinders/Displacement		% % % hp(kW) min-1 ft•lbs (N•m) -/cc(-/cm3)	3,636 (16,180) 38.5/69.4 46.8/90.1 Foot/Hydraulic PSI/4G63 50.6 (37.7) 2,450 110@1,800 (148.7@1,800) 4/1,997	3,636 (16,180) 33.0/60.1 39.8/76.0 Foot/Hydraulic PSI/4G63 50.6 (37.7) 2,450 110@1,800 (148.7@1,800) 4/1,997	3,636 (16,180) 31.0/56.1 36.5/70.3 Foot/Hydraulic PSI/4G63 50.6 (37.7) 2,450 110@1,800 (148.7@1,800) 4/1,997

	1.1	Doosan	Doosan	Doosan	Doosan	Doosan
Characteristics	1.2	GC20S-9	GC25S-9	GC30S-9	GC33S-9	GC35S-9
	1.3	LP	LP	LP	LP	LP
	1.4	Seated	Seated	Seated	Seated	Seated
	1.5	4,000 (1,800)	5,000 (2,250)	6,000 (2,700)	6,500 (2,950)	8,000 (3,629)
	1.6	24 (610)	24 (610)	24 (610)	24 (610)	24 (610)
	1.8	16.3 (415)	16.3 (415)	16.5 (420)	16.5 (420)	17.6 (447)
	1.9	56.3 (1,430)	56.3 (1,430)	56.3 (1,430)	56.3 (1,430)	61.8 (1,570)
Weight	2.1	7,400 (3,365)	8,200 (3,715)	9,300 (4,225)	9,750 (4,430)	13,470 (6,110)
	2.2	9,920/1,480	11,450/1,750	13,350/1,950	14,110/2,140	18,043/3,427
	2.2	(4,495/670)	(5,185/780)	(6,045/880)	(6,410/970)	(8,184/1,554)
ä	2.3	3,100/4,300	2,930/5,270	3,080/6,220	2,940/6,810	4,657/8,813
	2.5	(1,405/1,960)	(1,325/2,390)	(1,400/2,825)	(1,335/3,095)	(2,112/3,997)
	3.1	С	С	С	С	С
	3.2	21x7-15	21x7-15	21x8-15	21x8-15	22 x 9 x16
Tires	3.3	16x5-10.5	16x5-10.5	16x6-10.5	16x6-10.5	18 x 7 x 12.2
S9.	3.5	2/2	2/2	2/2	2/2	2/2
	3.6	34.9 (887)	35.9 (912)	35.9 (912)	35.7 (907)	41.0 (1,042)
	3.7	36.0 (915)	36.0 (915)	36.0 (915)	35.0 (890)	41.1 (1,044)
	4.1	6/8	6/8	6/8	6/8	5/6
	4.2	83.9 (2,130)	83.9 (2,130)	83.9 (2,130)	83.9 (2,130)	84.1 (2,135)
	4.3	5.8 (147)	5.8 (147)	6.0 (152)	6.0 (152)	6.3 (160)
	4.4	127.0 (3,230)	127 (3,230)	127 (3,230)	127 (3,230)	113.4 (2,880)
	4.5	176.4 (4,480)	176.4 (4,480)	176.4 (4,480)	176.4 (4,480)	162.0 (4,115)
	4.7	83.6 (2,125)	83.6 (2,125)	83.6 (2,125)	83.6 (2,125)	84.8 (2,155)
	4.8	43.0 (1,095)	43.0 (1,095)	43.0 (1,095)	43.0 (1,095)	43.5 (1,105)
D <u>i</u>	4.19	130.9 (3,325)	133.1 (3,380)	135.4 (3,440)	136.8 (3,475)	162.2 (4,120)
me	4.20	89.6 (2,275)	91.7 (2,330)	94.1 (2,390)	95.5 (2,425)	102.0 (2,590)
nsi	4.21	41.9 (1,065)	41.9 (1,065)	43.7 (1,110)	43.7 (1,110)	50.0 (1,270)
Dimensions	4.22	1.6x3.9x41.3	1.6x3.9x41.3	1.8x4.9x41.3	1.8x4.9x41.3	2.0x5.9x47.2
S		(40x100x1,050)	(40x100x1,050)	(45x125x1,050)	(45x125x1,050)	(50x150x1,200)
	4.23	II/A	II/A	III/A 40.35 (1,025)	III/A 40.35 (1,025)	III/A 44.6 (1,132)
	4.24	38.3 (973) 4.33 (110)	38.3 (973) 4.33 (110)	4.33 (110)	4.33 (110)	4.3 (110.5)
	4.31	5.31 (135)	5.31 (135)	5.31 (135)	5.31 (135)	5.1 (130)
	4.34.1	142.3 (3,615)	144.3 (3,665)	146.5 (3,720)	147.6 (3,750)	163.9 (4,164)
	4.35	76.2 (1,935)	78 (1,980)	80.3 (2,040)	81.5 (2,070)	90.5 (2,298)
	4.36	25.4 (644)	25.4 (644)	25.4 (644)	25.4 (644)	29.5 (750)
		10.6/10.9	10.6/10.9	10.3/10.9	10.3/10.9	10.2/10.5
	5.1	(17/17.5)	(17/17.5)	(16.5/17.5)	(16.5/17.5)	(16.4/16.9)
		124/128	122/128	120/128	118/128	120.1/126.0
Pe	5.2	(0.63/0.65)	(0.62/0.65)	(0.61/0.65)	(0.60/0.65)	(0.61/0.64)
erfo	F 2	100.4/90.5	100.4/90.5	100.4/90.5	100.4/90.5	100.4/88.6
Performance Data	5.3	(0.51/0.46)	(0.51/0.46)	(0.51/0.46)	(0.51/0.46)	(0.51/0.45)
	5.5	4,760/3,880	3,950/3,920	4,100/4,010	3,920/3,870	7,181/7,209
се	ر.ر	(17,540/17,250)	(17,540/17,410)	(18,230/17,850)	(17,440/17,220)	(31,987/32,115)
Dat	5.6	4,400/4,300	4,410/4,350	4,620/4,470	4,420/4,300	7,154/8,224
ta		(19,580/19,130)	(19,610/19,330)	(20,520/19,880)	(19,630/19,130)	(31,870/36,632)
	5.7	33.0/54.4	28.0/48.6	25.5/43.5	22.0/39.1	36.0/64.0
	5.8	37.5/62.3	30.4/53.3	28.8/49.6	24.8/44.2	42.0/77.0
	5.10	Foot/Hydraulic	Foot/Hydraulic	Foot/Hydraulic	Foot/Hydraulic	Foot/Hydraulic
	7.1	GCT/K25 59.0 (44.0)	GCT/K25 59.0 (44.0)	GCT/K25 59.0 (44.0)	GCT/K25 59.0 (44.0)	PSI/4X 4.3L 94.0 (70.0)
Cor	7.2	2,600	2,600	2,600	2,600	2500
nb	1.5	132.9@1,600	132.9@1,600	132.9@1,600	132.9@1,600	209.4@1,800
Combustion Engine	7.3.1	(180.2)@1,600	(180.2)@1,600	(180.2)@1,600	(180.2)@1,600	(284)@1,800
ion	7.4	4/2,488	4/2,488	4/2,488	4/2,488	6/4,294
	7.10	12/50	12/50	12/50	12/50	12/75
0	10.1	2,260 (156)	2,260 (156)	2,260 (156)	2,260 (156)	2,030 (140)
Oth.	10.2	15.9 (60)	15.9 (60)	15.9 (60)	15.9 (60)	31.7 (120)
•	- 0.2	=3.7 (3.4)	=3.5 (33)	13.7 (00)	20.0 (00)	2217 (220)

	1.1	Doosan	Doosan	Doosan	Doosan	Doosan
Characteristics	1.2	GC35S-9 BCS	GC45S-9	GC45S-9 BCS	GC55C-9	GC55C-9 BCS
	1.3	LP	LP	LP	LP	LP
rac	1.4	Seated	Seated	Seated	Seated	Seated
ter	1.5	8,000 (3,629)	10,000 (4,536)	10,000 (4,536)	12,000 (5,443)	12,000 (5,443)
isti	1.6	24 (610)	24 (610)	24 (610)	24 (610)	24 (610)
ics	1.8	17.6 (447)	18.0 (457)	17.6 (447)	18.0 (457)	18.0 (457)
	1.9	61.8 (1,570)	70.5 (1,790)	61.8 (1,570)	70.5 (1,790)	70.5 (1,790)
	2.1	12,808 (5,810)	15,754 (7,146)	14,658 (6,649)	16,702 (7,576)	16,340 (7,412)
8		18,378/2,430	20,830/4,924	21,744/2,914	23,948/4,753	24,257/4,083
eig	2.2	8,336/1,102)	(9,448/2,234)	(9,863/1,322)	(10,863/2,156)	(11,003/1,852)
Weight	2.2	4,992/7,816	4,869/10,885	4,884/9,774	4,795/11,906	5,104/11,236
	2.3	(2,264/3,545)	(2,208/4,937)	(2,215/4,433)	(2,175/5,401)	(2,315/5,097)
Tires	3.1	С	С	С	С	С
	3.2	22 x 9 x16	22 x 12 x16	22 x 12 x16	22 x 12 x16	22 x 12 x16
	3.3	18 x 7 x 12.2	18 x 8 x 12.2	18 x 8 x 12.2	18 x 8 x 12.2	18 x 8 x 12.2
	3.5	2/2	2/2	2/2	2/2	2/2
	3.6	41.0 (1,042)	43.9 (1,116)	43.9 (1,116)	43.9 (1,116)	43.9 (1,116)
	3.7	41.1 (1,044)	41.1 (1,044)	41.1 (1,044)	41.1 (1,044)	41.1 (1,044)
	4.1	5/6	5/6	5/6	5/6	5/6
	4.2	84.1 (2,135)	86.0 (2,185)	86.0 (2,185)	86.0 (2,185)	86.0 (2,185)
	4.3	6.3 (160)	6.3 (160)	6.3 (160)	6.3 (160)	6.3 (160)
	4.4	113.4 (2,880)	113.4 (2,880)	113.4 (2,880)	103.5 (2,630)	103.5 (2,630)
	4.5	162.0 (4,115)	169.9 (4,315)	169.9 (4,315)	160.0 (4,065)	160.0 (4,065)
	4.7	84.8 (2,155)	84.8 (2,155)	84.8 (2,155)	84.8 (2,155)	84.8 (2,155)
	4.8	43.5 (1,105)	43.5 (1,105)	43.5 (1,105)	43.5 (1,105)	43.5 (1,105)
Dir	4.19	162.2 (4,120)	162.2 (4,120)	162.2 (4,120)	162.2 (4,120)	162.2 (4,120)
nei	4.20	97.6 (2,480)	105.9 (2,690)	101.3 (2,573)	108.3 (2,750)	104.5 (2,655)
nsi	4.21	50.0 (1,270)	55.9 (1,420)	55.9 (1,420)	55.9 (1,420)	55.9 (1,420)
Dimensions	4.22	2.0x5.9x47.2 (50x150x1,200)	2.4x5.9x47.2 (60x150x1,200)	2.4x5.9x47.2 (60x150x1,200)	2.4x5.9x47.2 (60x150x1,200)	2.4x5.9x47.2 (60x150x1,200)
	4.23	III/A	IV/A	IV/A	IV/A	IV/A
	4.24	44.6 (1,132)	50.8 (1,290)	50.8 (1,290)	50.8 (1,290)	50.8 (1,290)
	4.31	4.3 (110.5)	4.3 (110.5)	4.3 (110.5)	4.3 (110.5)	4.3 (110.5)
	4.32	5.1 (130)	5.1 (130)	5.1 (130)	5.1 (130)	5.1 (130)
	4.34.1	148.3 (3,767)	160.6 (4,078)	153.7 (3,905)	162.8 (4,136)	160.4 (4,073)
	4.35	82.8 (2,104)	95.1 (2,415)	87.9 (2,232)	97 (2,463)	94.5 (2,400)
	4.36	29.5 (750)	29.5 (750)	29.5 (750)	29.5 (750)	29.5 (750)
	5.1	10.2/10.5	10.0/10.5	10.2/10.4	10.0/10.5	10.0/10.5
	J.1	(16.4/16.9)	(16.1/16.9)	(16.4/16.8)	(16.0/16.9)	(16.1/16.9)
	5.3	120.1/126.0	116.1/126.0	116.1/126.0	110.2/126.0	110.2/126.0
Pei	5.5	(0.61 /0.64)	(0.59/0.64)	(0.59/0.64)	(0.56/0.64)	(0.56/0.64)
rfo	5.5	100.4/88.6	100.4/88.6	100.4/88.6	100.4/88.6	100.4/88.6
m.		(0.51/0.45)	(0.51/0.45)	(0.51/0.45)	(0.51/0.45)	(0.51/0.45)
anc	5.6	7,198/7,227	7,016/7,143	7,152/7,181	6,939/7,117	6,948/7,128
е E		(32,066/32,193)	(31,252/31,821)	(31,860/31,987)	(30,909/31,703)	(30,948/31,752)
Performance Data	5.6	8,270/ 8,241 (36,838/36,711)	8,070/8,153 (35,946/36,319)	8,224/8,195 (36,632/36,505)	7,993/8,127 (35,603/36,201)	8,001/8,136 (35,643/36,240)
E	5.7	38.0/69.0	29.0/51.0	34.0/56.0	25.0/47.0	25.0/49.0
	5.8	44.0/84.0	33.0/61.0	35.0/68.0	29.0/56.0	29.0/58.0
	5.10	Foot/Hydraulic	Foot/Hydraulic	Foot/Hydraulic	Foot/Hydraulic	Foot/Hydraulic
	7.1	PSI/4X 4.3L	PSI/4X 4.3L	PSI/4X 4.3L	PSI/4X 4.3L	PSI/4X 4.3L
0	7.2	94 (70)	94 (70)	94 (70)	94 (70)	94 (70)
om Er	7.3	2,500	2,500	2,500	2,500	2,500
Combustion Engine		209.4@1,800	209.4@1,800	209.4@1,800	209.4@1,800	209.4@1,800
stic	7.3.1	(284.0)@1,800	(284.0)@1,800	(284.0)@1,800	(284.0)@1,800	(284.0)@1,800
ŭ	7.4	6/4,294	6/4,294	6/4,294	6/4,294	6/4,294
	7.10	12/75	12/75	12/75	12/75	12/75
Oth.	10.1	2,030 (140)	2,030 (140)	2,030 (140)	2,030 (140)	2,030 (140)
		31.7 (120)	31.7 (120)	31.7 (120)	31.7 (120)	31.7 (120)

